

the beginning



Built on Heritage and Tradition, Leisure Lawns Collection is

known for its craftsmanship and quality. In 1987, a young Amish farmer

in Lancaster County, Pennsylvania, started building wooden lawn furniture as a way to supplement his income. As he began offering furniture for sale at local farmers markets and shops, the customer interest grew. He began expanding his product line to include more wooden lawn furniture. Years later, the introduction of maintenance-free poly brought more changes to the Leisure Lawns Collection. Many of the wooden styles were adapted to poly, making the furniture more durable and colorful. Leisure Lawns has now been producing poly furniture for twenty-two years and continues to introduce new designs and continues to improve on their other designs.

After 35 years in business, Leisure Lawns Collections is still run by a family member of the Amish farmer who started the business. Leisure Lawns is continuously improving its products and adding new styles. Today, we ship furniture all over the United States and Canada. At Leisure Lawns, we still place the highest value on hard work, superior craftsmanship and customer satisfaction.

table of contents

- 4 New Products
- 5 Fire Pits and Fanbacks
- 6 Fanback Chairs & Accessories
- 8 Fire Pits & Fanback Chairs
- 11 Outdoor Dining Furniture
- 12 English Garden Dining
- 14 English Garden Counter & Bar
- 15 Classic Island Counter & Bar
- 16 Fanback Dining
- 18 Fanback Counter & Bar
- 20 Balcony Chair & Settee
- 22 Swivel Balcony & Pub
- 25 Lounge Furniture
- 26 Mission Deep Seating
- 30 Chaise Lounge
- 32 Fanback Swing & Gliders
- 35 Easy Chair
- 36 Curve Back
- 38 West Chester

- 39 Benches & Custom Engraving*
- 41 Planters & Trash Receptacles
- 42 Porch Rockers
- 43 Kid's Furniture
- 44 Picnic Tables
- 46 Built for Durability
- 47 Poly Warranty & Care
- 48 Poly Product Guide
- 48 Poly Colors
- 49 Fanback Product Guide
- 50 Fire Pits & Islands Guide
- 51 Accent & Serving Table Guide
- 52 Lounge Furniture Guide
- 54 Outdoor Dining Guide
- 56 Benches & Engraving Guide
- 57 Miscellaneous Furniture Guide
- 58 Mission Deep Seating Guide
- 59 Upholstery Options
- 63 Wooden Furniture
- 64 Wood Product Guide





NEW PRODUCTS



DREAMING AND PLANNING

We're excited to show you new products that are in development just now. We have drawn, cut, trimmed, assembled and tested these products and they are nearly ready for release.

Check with your representative to inquire about availability.





FIRE PITS And fire tables

Introducing our latest line of poly table fire pits, where style meets functionality.

Crafted from high-quality, weather-resistant poly material, these fire pits are designed to withstand the elements while adding a touch of elegance to any outdoor space.

Our poly table fire pits are perfect for creating a cozy ambiance for gatherings or simply enjoying a quiet evening under the stars. Durable, stylish, and easy to maintain, they're the perfect addition to your outdoor living area.







DELUXE FANBACK CHAIRS

Our newly introduced Deluxe Fanback combines the outstanding comfort of our Standard Fanback with a seat that is not so steep, making it even easier to "get out of your seat"! These chairs are comfortable and will make spending time with family and friends more enjoyable.

















STANDARD FANBACK CHAIRS


Our popular standard fanback chair sports a traditional deep adirondack style and it's a great choice for your patio or deck. Pair the Fanback Chair with a Conversation Table or Round Side Table for many relaxing evenings.











FIRE PITS FOR COZY BACKYARD GATHERINGS









Whether you're hosting a gathering or seeking a serene moment by the fire, our fire pits provide both warmth and style. Built with durable materials and featuring easy ignition, our new line of fire pits offers the perfect blend of convenience and beauty, lengthening the outdoor at your house.


















OUTDOOR DINING

DINING, COUNTER & BAR HEIGHTS

At Leisure Lawns, it is our goal to bring leisure living and relaxation to your backyard. Whether you want to entertain guests or have a special family meal outdoors, we have the furniture that will make that possible.

At Leisure Lawns, we have three different heights of furniture in our outdoor dining collection - Dining Height, Counter Height and Bar Height. Our chairs are designed to be paired with any of our tables.



ENGLISH GARDEN

DINING HEIGHT













This dining series carries a touch of elegance carried over from the old English styles. With its straight lines and simple style, this collection allows for multiple pairings of tables and chairs.











ENGLISH GARDEN

COUNTER/BAR HEIGHT



Stately and tall, the English Garden tables in Counter and Bar heights bring style and class to any backyard oasis. With the English Garden set, you can invite your friends for an evening of comfortable relaxation.













CLASSIC ISLAND

The Classic Island, featuring two shelves, is the perfect complement to any outdoor dining environment. Pair with our barstools or any of our counter or bar height chairs.

Also available with doors; see page 50















FANBACK DINING

DINING/COUNTER HEIGHT













Our Fanback Dining Chair and Fanback Swivel Chair both feature the comfortable design of our popular Fanback chair. These are standard chair height chairs making them ideal dining chairs. Pair these excellent dining chairs with any of our dining height tables for a comfortable dining set.











FANBACK PUB BAR HEIGHT

















If you are looking for Pub-Style Dining for your patio, we have the perfect solution. The Balcony chair brings the comfort of a Fanback chair at a counter or bar height. Pair these chairs with one of our counter or bar height tables for an ideal dining setting to entertain family and friends.











BALCONY CHAIR

COUNTER/BAR HEIGHT



The Balcony chair is a winning design that brings the comfort of our Fanback chair to counter or bar height seating. Paired with one of our higher tables, they provide a delightful evening on any balcony or patio.













BALCONY SETTEE

Perfect for small areas, this Balcony Settee is available at dining, counter or bar height and is the ideal place for a perfect moment with a friend or spouse.












SWIVEL BALCONY

COUNTER/BAR HEIGHT









The Swivel Balcony chair makes getting in and out of chairs easy! The Swivel Balcony chair features a comfortably contoured back similar to our popular Fanback chair. This versatile chair can be paired with any of our tables.

















LOUNGE FURNITURE

Brew yourself a cup of coffee or tea, grab a good book, a cozy blanket and join me outside. Listen to the wind whispering through the leaves, or the laughter of children playing in the yard. Sit back, relax and breathe deep.

Our recently introduced Mission Deep Seating Collection has experienced a warm reception. This new design offers a slightly curved leg, arched arm tops and a distinctive diamond design. We are also offering upholstery to go along with this new series.

See page 58 and 59 for more details on this collection of furniture.

At Leisure Lawns, it is our goal to make your time of refreshment comfortable and enjoyable. On the following pages, you will find deep seating and accessories, all designed to make relaxing at home the best it can be.







MISSION DEEP SEATING

CHAIR, LOVE SEAT & SOFA













Our Mission design offers a slightly curved leg, arched arm tops and a distinctive diamond design. Mission Deep Seating is perfect for outdoors under a pavilion or pergola or even an indoor sunroom or screened in porch. The possibilities are endless with this popular lounge collection.











MISSION DEEP SEATING

SOFA & SECTIONAL







Page 28







With our Mission Deep Seating Collection, we feature a corner sectional that offers many configurations. This sectional can be bought as a set, or you can mix and match the modular piece to create your own combination. For more details on the corner sofa and its modular options, see page 58.











CHAISE LOUNGE

FANBACK & CURVEBACK
















Our Chaise Lounges are great poolside seating. We now offer a Curveback and Fanback styles with added wheels making them easy to move around. These units are spacious and comfortable seats with adjustable backs.









FANBACK GLIDERS

Shown on this page is our newly introduced glider riser. It is specially designed for porches or decks where your view is obstructed by railings. This extra 7" is enough to change your perspective and it allow you to enjoy your view even more! Fits all glider models.













Drawing from our popular Fanback chair, the Fanback swing and glider feature a gently curved back and less sloped seat than the Adirondack. This makes them easier to get in and out of, making it the ideal lounge furniture for your porch, patio or deck.











SWINGS









EASY CHAIR GLIDERS, SWINGS, AND ROCKERS











CURVE BACK

GLIDERS, BENCHES, AND SWINGS















This series, designed for comfort, features a gently curved back and perfectly contoured seat. The Curve Back benches, swings, and gliders are all available in 4' and 5' lengths.

















WEST CHESTER GLIDERS, SWINGS, AND BENCHES











BENCHES FOR PUBLIC SEATING







Custom Engraving

Custom engraving is available on our poly and wood swings, gliders & benches. Custom engraving will incur an additional upcharge. See page 52.









BENCHES

Are you looking for benches for public or private park use? Our 4', 6' and 8' poly benches are durable and maintenancefree resting places suited for your application.















PLANTERS & TRASH RECEPTACLES


PRODUCT GUIDE p.57

Durable and attractive, our planters and trash receptacles do their job with style. They are perfect for residential or commercial settings.









PORCH ROCKERS

There is nothing like a comfortable rocker to take you back to the good old days.








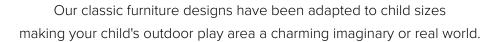








KID'S FURNITURE













PICNIC TABLES OCTAGONAL AND TRADITIONAL













Our line of picnic tables provides the excellent durability of poly to a backyard picnic venue. Especially geared toward families, our picnic tables are resistant to rot and warping, providing good flat surfaces on table and bench for years to come.









Outdoor Poly Furniture

BUILT FOR DURABILITY





POLY CONSTRUCTION

Produced with plastic lumber made from highdensity polyethylene which would normally be disposed into landfills.



THICKER LEG CONSTRUCTION

The legs of our poly furniture are $1\frac{1}{2}$ " thick by $3\frac{1}{2}$ " wide, giving our furniture additional strength and stability.



26 POLY COLORS

Twenty-six beautiful poly infused with color and UV stabilizers (see page 48).



STAINLESS STEEL FASTENERS

We use high-quality stainless steel fasteners on all of our poly furniture which are proven to be more resistant to corrosion.



MAINTENANCE-FREE

Our furniture will not rot, rust or fall apart from wear. Poly does not require painting and is built to endure harsh weather. Periodic cleaning is required to keep the furniture looking new.



QUALITY ASSURANCE

All of our furniture is made using only the highest quality products, allowing us to stand behind our products knowing it will serve you well in the years to come.





Poly Furniture Warranty

Our high-density polyethylene (HDPE) outdoor furniture carries a limited warranty against manufacturer defects in workmanship and materials for the period of twenty (20) years of residential use or five (5) years of commercial use from the date of original purchase. This warranty will cover replacement parts but does not include labor.

20 YEAR Limited Warranty 5 Year Limited Commercial Warranty

Color Durability

Leisure Lawns poly products have a time-proven record of excellent color durability. Our poly products are manufactured with HDPE featuring UV inhibitors that minimize fading. However, keep in mind that prolonged exposure to the sun will cause all colors to fade to some degree. Orange, red and yellow are most susceptible to fading. Additionally, failing to clean your furniture regularly will void the warranty for poly color issues.



Stainless Steel Fasteners

We use stainless steel fasteners on all of our poly furniture. We use high quality stainless steel to ensure superior protection when exposed to the elements. However, in extreme conditions, such as coastal areas where salt water is present, stainless-steel hardware may require more cleaning and maintenance to avoid corrosion. You should regularly wash or rinse your furniture with fresh water to avoid corrosion.

Our hardware fasteners are warranted to not fail structurally for the applicable warranty period (20 years residential use; 5 years commercial use). If not maintained, stainless steel may corrode in certain extreme conditions (coastal areas). If you are in a high acidic area and are concerned about corrosion, we encourage you to add stainless steel paint to your hardware.



New & Improved Stainless Steel Swivels

Poly Furniture Care

Clean your poly furniture regularly with a non-abrasive soap and water to ensure the continued beauty of your furniture. Colors like white, gray or ivory and other of our lighter colors will need to be cleaned more frequently to maintain their original beauty. With our lighter colors, spray the furniture with a non-abrasive cleaner then wipe the furniture with a cloth and rinse off with warm, clean water. We do not recommend using a pressure washer. But if you choose to use one, do not hold the pressure washer too close to the furniture. It may cause the material to tear away so be sure to hold the top more than 12" away from the furniture.

Do not place items on the furniture that will leave a stain. Do not place hot items directly on the furniture. If properly cared for, you will be able to enjoy your poly furniture for many years!





Fanback Chairs packaged on pallets and prepared for shipping. Each skid contains 14 Fanback chairs.








POLY COLORS

Leisure Lawns Collection has twenty-four colorful options to choose from. All of our products are available in all colors unless otherwise noted.



Colors are representational only and cannot be guaranteed to be exact color matched.

Suggested Two-Tone Color Combinations

Pick and choose any color combination. Not limited to the ones shown below.



Deluxe Fanback Chair (380) 35"D x 31"W x 43"H • 43 lbs. Deluxe Fanback Settee (382) 40"D x 80"W x 43"H • 96 lbs.





Gliding Foot Stool (194) 20"D × 18"W × 12"H 30 lbs.



Seat Size: 20"D x 23"W x 18"H

Fanback Chair (360) 32"D x 32"W x 40"H • 45 lbs. Seat Size: 20"D x 23"W x 15"H



Seat Size: $20"D \times 23"W \times 18"H$

42"D x 80"W x 40"H • 98 lbs. Seat Size: 20"D x 23"W x 15"H



Foot Rest (701)
18"D × 21"W × 13"H • 11 lbs.
for #360 only



Kid's Fanback Chair (312) 25"D x 22"W x 29"H • 20 lbs. Seat Size: 15"D x 16"W x 10.5"H



Kid's Lumbar Rocker (123) 21"D x 16"W x 29"H • 12 lbs. Seat Size: 12"D x 12"W x 10.5"H



Folding Chair (368) 32"D x 32"W x 40"H • 46 lbs.
Seat Size: 20"D x 23"W x 15"H



Cup Holder (81)
Our cup holders are designed to fit any of our furniture and are easily fastened with two screws.

1 lb.



Fanback Rocker (365) 32"D x 32"W x 44"H • 50 lbs. Seat Size: 20"D x 23"W x 18"H



Lumbar Rocker (84) 30"D x 26"W x 44"H • 33 lbs. Seat Size: 18"D x 19"W x 17"H



Curve Back Rocker (301) 32"D × 28"W × 40"H • 41 lbs. Seat Size: 18"D × 23"W × 17"H



Easy Rocker (325) 32"D × 29"W × 45"H • 48 lbs. Seat Size: 19"D × 23"W × 18"H





Square Fire Pit (811)

34"D x 34"W x 26"H • 98 lbs.

Round Fire Pit (711) 38"D x 38"W x 26"H • 79 lbs

Round Fire Table (714C) 48"D x 48"W x 36"H • 173 lbs. Also Available in Bar Height 714B - 48"D \times 48"W \times 39"H • 178 lbs.



Console Fire Pit (812) 24"D x 46"W x 26"H • 93 lbs.

Dining Height 714D - 48"D x 48"W x 29"H • 160 lbs.

Rectangular Fire Table (816C) 72"L x 43"W x 36"H • 217 lbs Also Available in

Dining Height 816D - 72"L x 43"W x 29"H • 205 lbs. Bar Height 816B - 72"L x 43"W x 39"H • 227 lbs.

Fire Island (165C) doors included 61"L x 34"W x 36"H • 48"L x 25"W (Base) • 281 lbs. Also Available in

Bar Height 165B - $61"L \times 34"W \times 39"H \cdot 302 lbs$ Shelves - 23"D \times 22"W

Classic Island (162C) 61"L x 34"W x 36"H • 240 lbs. 48"L x 25"W (Base) Top Shelf - 23"D \times 41.5"W \times 12"H Bottom Shelf - 23"D x 41.5"W x 16"H



Classic Island (162C) w/door option 61"L x 34"W x 36"H • 264 lbs. 48"L x 25"W (Base)

Top Shelf - 23"D $\times 41.5$ "W $\times 12$ "H Bottom Shelf - 23"D \times 41.5"W \times 16"H



Classic Island (162B)

62"L x 34"W x 39"H • 246 lbs. 48"L x 24"W (Base) Top Shelf - 23"D $\times 41.5$ "W $\times 12$ "H Bottom Shelf - 23"D $\times 41.5$ "W $\times 17$ "H

ACCENT & SERVING TABLES



Round Side Table (76) 22"Dia x 20"H • 17 lbs.



Double Tier Table (74)22"Dia x 28"H • 24 lbs.
2nd Shelf 10"H - 16"x16'



Coffee Table (970) 17"D x 39"W x 18"H • 38 lbs.



Conversation Table (69) 38"Dia x 20"H • 62 lbs.



Square Side Table (822) 17"D x 19"W x 20"H • 15 lbs.



Rectangular Coffee Table (824) 17"D × 36"W × 20"H • 28 lbs.



Mission End Table (977) 22"D x 26"W x 22"H • 36 lbs.



Mission Coffee Table (948) 22"D x 47"W x 18"H • 63 lbs.



Mission Serving Table (848D) $22"D \times 47"W \times 30"H \cdot 82 lbs.$



Mission Serving Table (848C) 22"D × 47"W × 36"H • 85 lbs.



Mission Serving Table (848B) 22"D x 47"W x 39"H • 88 lbs.

LOUNGE FURNITURE COLLECTION

FANBACK



Fanback Swing (341) 28"D x 51"W x 33"H • 68 lbs. Seat Size: 20"D x 46"W



Fanback Console Swing (352)

28"D x 63"W x 33"H • 97 lbs. **Seat Size:** 20"D x 58"W

CURVE BACK



4' Curve Back Swing (416)

28"D x 51"W x 28"H • 58 lbs. Seat Size: 18"D x 46"W



5' Curve Back Swing (516)

28"D x 63"W x 28"H • 74 lbs. Seat Size: 18"D x 58"W



Fanback Chair (321D) 26"D x 26"W x 43"H • 43 lbs. Seat Size: 19"D x 21"W x 18"H



Fanback Glider (340) 28"D x 51"W x 45"H • 103 lbs. Seat Size: 20"D x 46"W x 18"H



Curve Back Chair (300) 30"D x 28"W x 40"H • 37 lbs. Seat Size: 18"D x 23"W x 18"H



4' Curve Back Glider (406)

30"D x 51"W x 40"H • 97 lbs. **Seat Size:** 18"D x 46"W x 18"H



Fanback Single Glider (114)

28"D x 28"W x 45"H • 66 lbs. **Seat Size:** 20"D x 23"W x 18"H



Glider (114) shown with Glider Riser (329) see page 53



Curve Back Single Glider (110)

30"D x 28"W x 40"H • 63 lbs. **Seat Size:** 18"D x 23"W x 18"H



5' Curve Back Glider (506)

 $30"D \times 63"W \times 40"H \cdot 115 lbs.$ Seat Size: $18"D \times 58"W \times 18"H$



Fanback Swivel Single Glider (119)

28"D x 28"W x 45"H • 82 lbs. **Seat Size:** 20"D x 23"W x 18"H



Fanback Console Glider (342)

 $28"D \times 63"W \times 45"H \cdot 137 lbs.$ **Seat Size:** $20"D \times 58"W \times 18"H$



Curve Back Swivel Single Glider (116)

30"D x 28"W x 40"H • 79 lbs. **Seat Size:** 18"D x 23"W x 18"H



Curve Back Console Glider (442)

30"D \times 63"W \times 40"H • 128 lbs. **Seat Size:** 18"D \times 58"W \times 18"H

LOUNGE FURNITURE COLLECTION

EASY CHAIR



4' Easy Swing (414) 28"D x 52"W x 35"H • 70 lbs. Seat Size: $19"D \times 46"W \times 18"H$



5' Easy Swing (514) 28"D x 64"W x 35"H • 86 lbs. Seat Size: $19"D \times 58"W \times 18"H$

WEST CHESTER



4' West Chester Swing (410)

30"D x 51"W x 24"H • 55 lbs. **Seat Size:** 18"D x 46"W

5' West Chester Swing (510)

30"D x 63"W x 24"H • 71 lbs. Seat Size: $18"D \times 58"W$



Easy Chair (324) 28"D x 29"W x 45"H • 45 lbs. Seat Size: $19"D \times 23"W \times 18"H$



4' Easy Glider (404) 28"D x 52"W x 45"H • 117 lbs. Seat Size: $19"D \times 46"W \times 18"H$



4' West Chester Glider (400) 30"D x 51"W x 36"H • 90 lbs. **Seat Size:** 18"D × 46"W × 18"H



Vinyl A-Frame (106) 72"D x 84"W x 74"H • 169 lbs. For 4' and 5' Swings. Available in Tan & White



Easy Glider (111) 28"D x 29"W x 45"H • 70 lbs. Seat Size: $19"D \times 23"W \times 18"H$



5' Easy Glider (504) 28"D x 64"W x 45"H • 135 lbs Seat Size: $19"D \times 58"W \times 18"H$



5' West Chester Glider (500) 30"D x 63"W x 36"H • 108 lbs. Seat Size: 18"D \times 58"W \times 18"H

Glider Riser for 5' (359)

38"D x 55"W x 7"H • 51 lbs.



Kid's Swing (30) 20"D x 23"W x 18"H • 15 lbs. Seat Size: 12"D x 17"W



For Benches, See Page 56.



Glider (642) 28"D x 64"W x 45"H • 145 lbs. Seat Size: $19"D \times 58"W \times 18"H$



Glider Riser for 4' (349) 38"D x 43"W x7"H • 43 lbs.



Glider Riser for 2' (329) 38"D x 23"W x7"H • 28 lbs.

OUTDOOR DINING - TABLES

DINING HEIGHT COUNTER HEIGHT BAR HEIGHT 30" Round 30" Bistro Table 30" Round Table (730C) (730D) Table (730B) 30"Dia x 30"H 30"Dia x 39"H 53 lbs. 51 lbs. 55 lbs. 42" Round 42" Round 42" Round Table (742D) Table (742C) Table (742B) 42"Dia x 36"H 42"Dia x 39"H 85 lbs. 87 lbs. Available in 48" Round Table (748D) Available in 48" Round Table (748C) Available in 48" Round Table (748B) 48"Dia x 30"H • 105 lbs. 48"Dia x 36"H • 108 lbs. 60" Round 60" Round 60" Round Table (760D) Table (760C) Table (760B) 60"Dia x 30"H 60"Dia x 36"H 60"Dia x 39"H 173 lbs. 176 lbs. 179 lbs. 43" Sq Bar 43" Sq Dining 43" Sq Counter Table (843D) Table (843C) Table (843B) 43"L x 43"W x 30"H 43"L x 43"W x 36"H 43"L x 43"W x 39"H 98 lbs. 114 lbs. 116 lbs. 60" Sq Dining 60" Sq Counter 60" Sq Bar Table (855C) Table (855D) Table (855B) 60"L x 60"W x 36"H 60"L x 60"W x 30"H 60"L x 60"W x 39"H 178 lbs. 199 lbs. 203 lbs. Also Available in 72" Sq (866C) Also Available in 72" Sq (866D) Also Available in 72" Sq (866B) 72"L x 72"W x 39"H • 316 lbs 72"L x 72"W x 30"H • 275 lbs 72"L x 72"W x 36"H • 304 lbs. 72" Dining Table (872D) 72" Counter Height Table (872C) 72" Bar Height Table (872B)

96" Counter Height Table (896C)

96"L x 43"W x 36"H • 209 lbs

96" Bar Height Table (896B)

96"L x 43"W x 39"H • 214 lbs.

96" Dining Table (896D)

96"L x 43"W x 30"H • 178 lbs.

OUTDOOR DINING - CHAIRS

DINING HEIGHT



BAR HEIGHT

OTHER CHAIRS

High Back Swivel

Balcony Chair (79A) 28"D x 26"W x 51"H • 75 lbs.

Seat Size: 19"D × 21"W × 27"H

Note: Please specify counter height when pairing with counter height table

DINING BENCHES

This chair is a great captain chair when paired with 321B chair.

(Back height is

identical.)



Fanback Dining Chair (321D)

26"D x 26"W x 43"H • 43 lbs. **Seat Size:** 19"D x 21"W x 18"H



Improved design increases stability.

Fanback Swivel Chair (328D) 26"D x 26"W x 43"H • 60 lbs.



Fanback Dining Settee (322D)

Seat Size: $19"D \times 21"W \times 18"H$



Balcony Chair (321C) 28"D x 26"W x 48"H • 55 lbs. Seat Size: 19"D x 21"W x 24"H



Swivel Balcony Chair (328C)

27"D x 26"W x 46"H • 63 lbs. **Seat Size:** 19"D × 21"W × 24"H



Balcony Settee (322C)

Seat Size: $19"D \times 21"W \times 24"H$



Balcony Chair (321B)

28"D x 26"W x 51"H • 56 lbs. Seat Size: 19"D x 21"W x 27"H



Swivel Balcony Chair (328B)

27"D x 26"W x 49"H • 70 lbs. **Seat Size:** 19"D × 21"W × 27"H



Balcony Settee (322B)

32"D x 72"W x 51"H • 122 lbs. **Seat Size:** 19"D x 21"W x 27"H



42" Dining Bench (164) 42"L x 15"W x 18"H • 38 lbs



English Garden Side Chair (220D)

20"D x 19"W x 41"H • 27 lbs. Seat Size: $17"D \times 19"W \times 18"H$



English Garden Arm Chair (221D)

20"D x 24"W x 41"H • 31 lbs. Seat Size: $17"D \times 19"W \times 18"H$



English Garden Swivel Chair (228D) English Garden Swivel Chair (228C)

20"D x 24"W x 41"H • 49 lbs. Seat Size: $17"D \times 19"W \times 18"H$



English Garden Side Chair (220C)

24"D x 19"W x 46"H • 32 lbs. Seat Size: $17"D \times 19"W \times 24"H$



English Garden Arm Chair (221C)

24"D x 24"W x 46"H • 36 lbs. **Seat Size:** 17"D x 19"W x 24"H



24"D x 24"W x 46"H • 58 lbs. Seat Size: $17"D \times 19"W \times 24"H$



English Garden Side Chair (220B)

24"D x 19"W x 49"H • 33 lbs. Seat Size: $17"D \times 19"W \times 27"H$



English Garden Arm Chair (221B)

24"D x 24"W x 49"H • 37 lbs. **Seat Size:** 17"D × 19"W × 27"H



English Garden Swivel Chair (228B)

24"D x 24"W x 49"H • 59 lbs.

Seat Size: $17"D \times 19"W \times 27"H$



6' Dining Bench (166) 72"L x 15"W x 18"H • 65 lbs



8' Dining Bench (168)

96"L x 15"W x 18"H • 87 lbs.

BENCHES & ENGRAVING

BENCHES





42" Dining Bench (164) 42"L x 15"W x 18"H • 38 lbs.

6' Dining Bench (166) 72"L x 15"W x 18"H • 65 lbs.

8' Dining Bench (168)

96"L x 15"W x 18"H • 87 lbs.

BENCHES



4' Curve Back Bench (426)

30"D x 51"W x 40"H • 66 lbs. Seat Size: $18"D \times 46"W \times 18"H$



5' Curve Back Bench (526)

30"D x 63"W x 40"H • 84 lbs. Seat Size: $18"D \times 58"W \times 18"H$



English Garden Bench (940)

24"D x 46"W x 41"H • 59 lbs. Seat Size: $17"D \times 40"W \times 18"H$

BENCHES



4' West Chester Bench (420) 30"D x 51"W x 36"H • 63 lbs.

Seat Size: $18"D \times 46"W \times 18"H$



5' West Chester Bench (520)

30"D x 63"W x 36"H • 81 lbs Seat Size: $18"D \times 58"W \times 18"H$



Barstool

(173B) 15"D x 15"W x 27"H (173C) 15"D x 15"W x 24"H



Swivel Barstool

(178B) 15"D x 15"W x 27"H (178C) 15"D x 15"W x 24"H

Custom Engraving

Custom engraving is available on our poly and wood swings, gliders & benches. Custom engraving will incur an additional upcharge.

Ask for details.



DESIGN EXAMPLES

In Memory of Orlo G. and Marjorie C. Burch

DESIGN 1

In Loving Memory of our Papa, Dad, Husband, Friend

DESIGN 2

Steve's Farm Market
EST 1999
Custom Engraving Available

DESIGN 3

In Memory of Ride Hard Ride Free Jared Mclean

DESIGN 4

The English Garden bench only accomodates one line of text. If you have more than one line, English Garden headboard needs to be upgraded to a 5.5" size. Ask your representative about additional cost.

ENGRAVING

MISCELLANEOUS FURNITURE



Chaise Lounge No Arms (801)

75"D x 23"W x 40"H • 63 lbs. Seat Size: 45"D \times 23"W \times 15"H; **Back:** 20"W



Chaise Lounge with Arms (801A)

75"D x 28"W x 40"H • 71 lbs. Seat Size: 45"D \times 23"W \times 15"H; Back: 20"W x 32"H



Fanback Lounge No Arms (331)

80"D x 23"W x 44"H • 68 lbs. Seat Size: 45"D \times 23"W \times 15"H; **Back:** 20"W



Fanback Lounge with Arms (331A)

80"D x 28"W x 44"H • 76 lbs. Seat Size: 45"D \times 23"W \times 15"H; Back: $20"W \times 32"H$



Six Foot Picnic Table (876)

60"D x 72"W x 30"H • 224 lbs. Top is 34"D x 72"W



Eight Foot Picnic Table (878)

60"D x 96"W x 30"H • 290 lbs. Top is 34"D x 96"W



Octagonal Picnic Table (879)

80"D x 80"W x 30"H • 325 lbs. Top is 54"



Planter Bench (950)

19"D x 84"W x 18"H • 90 lbs Inserts Included

Planter (960)

19"D x 19"W x 18"H • 32 lbs. Inserts Included



Trash Receptacle 1 Hole (931)



Trash Receptacle 4 Holes (934)

21"D x 22"W x 35"H • 75 lbs.

Designed to accommodate a 55 gal. drum liner.



28"D x 64"W x 31"H • 177 lbs.

Holds 12 Cushions



Cushion Storage (964)

28"D x 52"W x 31"H • 144 lbs. Holds 10 Cushions



Kid's Picnic Table (873)

42"D x 36"W x 20"H • 65 lbs.

Top Size: 22.5"D x 36"W

MISSION DEEP SEATING



Mission Chair (901) 34"D x 34"W x 35"H • 62 lbs.

Seat Size with Cushions: $21"D \times 24"W \times 18"H$



Mission Reclining Chair (901R) 34"D $\times 34$ "W $\times 35$ "H $\cdot 64$ lbs.

Seat Size with Cushions: 21"D \times 24"W \times 18"H



The Mission Reclining Chair (901R) features a hinged back with a simple handle and notch system to adjust the amount of slant to suit your back.



Mission Ottoman (971)

17"D x 24"W x 17"H • 15 lbs.



Seat Size with Cushions: $21"D \times 72"W \times 18"H$



Mission Love Seat (902)

34"D \times 57"W \times 35"H • 99 lbs. Seat Size with Cushions: 21"D \times 47"W \times 18"H



Mission Corner Sofa (904) 34"D x 108" W x 35"H • 186 lbs.

Seat Size with Cushions:

21"D x 18"H Outside Sections: 22" W Center Section: 18" W



CHOOSE SOFT OR FIRM



CORNER EXPANSION OPTIONS

Mission Deep Seating has an expandable option using a modular section. You can create multiple configurations from two types of base units, the 904 Corner Sofa and one or more 905 Modular Sections. Using a system of straps and pins, each unit locks securely to the next. This lets you arrange a solid customizable and expandable seating solution.



Seat Cushions Available in Soft (Left Side)

and Firm (Right Side)

Available in All Fabrics



UPHOLSTERY OPTIONS

Leisure Lawns Collection offers beautiful fabrics for the Deep Seating Collection. Our fitted cushions and accents pillows are crafted with material from Sunbrella, the leader in outdoor performance fabrics. Our fabrics are stain, fade and water resistant, making them as tough as they are beautiful.







Solid Fabrics


Canvas Granite 5402-0000



Canvas Aruba 5416-0000



Tranquil Sage 44493-00011



Solana Seagull



Brannon Redwood



Linen Sesame 8318-0000



Dupione Celeste 8067-0000



Dupione Deep Sea 8019-0000



Ascend Spa 145410-0009



Relate Harbor



Berenson Tuxedo 8521-0000



Linen Antique Beige




Bliss Aloe



Bliss Ink 48135-0009



Milano Char 56079-0000



Dolce Oasis



Trusted Fog



Cast Shale 40432-0000



Spectrum Denim 48086-0000




Spectrum Indigo 48080-0000



Violetta Baltic 45760-0002



Detail Linen 146003-0001



Luxe Indigo 45690-0000

SEAT PAD OPTIONS











SEAT PAD OPTIONS

























WOODEN FURNITURE

Leisure Lawn's wooden furniture are classics when it comes to outdoor furniture. With its natural wood grain patterns, our wooden furniture will complement your outdoor living area perfectly.

This traditional wood lawn furniture is built with Premium pressure-treated kilndried Southern Yellow Pine. You can order these items unfinished to paint or finish them yourself or have them weather sealed at the factory.



Custom Engraving

Are you looking for a special gift for a wedding or anniversary? Our High Back Heart series with custom engraving is an excellent gift for that special occasion. Custom engraving is available on our poly and wood swings, gliders & benches. Custom engraving will incur an additional upcharge.

CHAIRS



Fanback Chair (360) 32"D x 32"W x 40"H Seat Size: 20"D x 21"W x 15"H



Curve Back Chair (300) 30"D x 28"W x 40"H Seat Size: 18"D x 21"W x 18"H



Curve Back Rocker (301) 36"D x 28"W x 39"H Seat Size: 18"D x 21"W x 17"H



ROCKERS

Fanback Rocker (365) 32"D x 32"W x 44"H Seat Size: 20"D x 21"W x 18"H



Folding Chair (700) 36"D x 32"W x 41"H Seat Size: 18.5"D x 23"W x 15"H



Easy Chair (320) 36"D x 29"W x 41"H Seat Size: 20"D x 20"W x 18"H



Easy Chair Rocker (321) 36"D × 29"W × 41"H Seat Size: 20"D × 20"W × 18"H



English Garden Chair (920) 26"D x 25"W x 41"H Seat Size: 18"D x 18"W x 18"H



Roll Back Chair (305) 36"D x 28"W x 39"H Seat Size: 18"D x 21"W x 17"H



Roll Back Rocker (315) 36"D x 28"W x 39"H Seat Size: 18"D x 21"W x 17"H



Chippendale Chair (921) $_{26\text{"D}}\times25\text{"W}\times41\text{"H}$ Seat Size: $18\text{"D}\times18\text{"W}\times18\text{"H}$



HB Heart Chair (310) 30"D × 28"W × 40"H Seat Size: 18"D × 21"W × 18"H



HB Heart Rocker (311) 36"D x 28"W x 39"H Seat Size: 18"D x 21"W x 17"H



6' Swings, Benches & Gliders All swings, benches, and gliders are also available in 6ft lengths except for the Easy Swing and Easy Glider.

SINGLE GLIDERS

Curve Back Glider (110) 30"D x 28"W x 40"H Seat Size: 18"D x 21"W x 18"H



Curve Back Swivel Glider (116) $30"D \times 28"W \times 40"H$ Seat Size: $18"D \times 21"W \times 18"H$

SWIVEL GLIDERS



4' GLIDERS

4' Curve Back Glider (406) $30"D \times 51"W \times 40"H$ Seat Size: $18"D \times 44"W \times 18"H$



5' GLIDERS

5' Curve Back Glider (506) 30"D × 63"W × 40"H Seat Size: 18"D × 56"W × 18"H



Roll Back Glider (115) 30"D x 28"W x 40"H Seat Size: 18"D x 21"W x 18"H



Roll Back Swivel Glider (118) $30"D \times 28"W \times 40"H$ Seat Size: $18"D \times 21"W \times 18"H$



4' Roll Back Glider (405) $30"D \times 51"W \times 40"H$ Seat Size: $18"D \times 44"W \times 18"H$



5' Roll Back Glider (505) 30"D × 63"W × 40"H Seat Size: 18"D × 56"W × 18"H



HB Heart Glider (111) 30"D \times 28"W \times 40"H Seat Size: 18"D \times 21"W \times 18"H



HB Heart Swivel Glider (117) 30 "D \times 28" W \times 40" H Seat Size: 18" D \times 21" W \times 18" H



HB Heart Glider (402) 30"D × 51"W × 40"H Seat Size: 18"D × 44"W × 18"H



HB Heart Glider (502) 30"D x 63"W x 40"H Seat Size: 18"D x 56"W x 18"H



Easy Glider (112) $32"D \times 29"W \times 42"H$ Seat Size: $20"D \times 20"W \times 18"H$



Fanback Swivel Glider (119) 28"D × 28"W × 45"H Seat Size: 20"D × 21"W × 18"H

4' FANBACK GLIDER



4' West Chester Glider (400) 30"D × 51"W × 36"H Seat Size: 18"D × 44"W × 18"H



5' West Chester Glider (500) 30°D × 63"W × 36"H Seat Size: 18"D × 56"W × 18"H



Fanback Glider (114) 28"D x 28"W x 45"H Seat Size: 20"D x 21"W x 18"H



Fanback Glider (340) $28"D \times 51"W \times 45"H$ Seat Size: $20"D \times 44"W \times 18"H$



4' Easy Glider (404) 32"D \times 53"W \times 42"H Seat Size: 20"D \times 43"W \times 18"H



5' Easy Glider (504) $32"D \times 65"W \times 42"H$ Seat Size: $20"D \times 55"W \times 18"H$

4' BENCHES

4' Curve Back Bench (426) 30"D x 51"W x 40"H **Seat Size:** 18"D × 44"W × 18"H



4' Roll Back Bench (425) 30"D x 51"W x 40"H Seat Size: $18"D \times 44"W \times 18"H$



4' HB Heart Bench (422) 30"D x 51"W x 40"H **Seat Size:** 18"D × 44"W × 18"H



4' West Chester Bench (420) 30"D x 51"W x 36"H Seat Size: $18"D \times 44"W \times 18"H$



5' BENCHES

5' Curve Back Bench (526) 30"D x 63"W x 40"H Seat Size: 18"D x 56"W x 18"H



5' Roll Back Bench (525) 30"D x 63"W x 40"H Seat Size: 18"D x 56"W x 18"H



5' HB Heart Bench (522) 30"D x 63"W x 40"H **Seat Size:** 18"D x 56"W x 18"H



5' West Chester Bench (520) 30"D x 63"W x 36"H Seat Size: $18"D \times 56"W \times 18"H$



4' SWINGS

4' Curve Back Swing (416) 30"D x 51"W x 28"H Seat Size: 18"D x 44"W



4' Roll Back Swing (415) 30"D x 51"W x 28"F



4' HB Heart Swing (412) Seat Size: 18"D x 44"W



4' West Chester Swing (410)



4' Easy Swing (414) 32"D x 53"W x 32 Seat Size: 20"D x 43"W



32"D x 51"W x 32"H Seat Size: 20"D x 44"W



5' SWINGS

5' Curve Back Swing (516) 30"D x 63"W x 28"H

Seat Size: $18"D \times 56"W$



5' Roll Back Swing (515)

30"D x 63"W x 28"H Seat Size: 18"D x 56"W



5' HB Heart Swing (512)

30"D x 63"W x 28"H Seat Size: 18"D x 56"W



5' West Chester Swing (510)

30"D x 63"W x 24"H Seat Size: 18"D x 56"W



5' Easy Swing (514)

32"D x 65"W x 32"H **Seat Size:** 20"D x 55"W x 18"H



76"D x 86"W x 76"H for 4', 5', 6' swings

4' ENGLISH GARDEN BENCHES



Chippendale Bench (941) 26"D x 46"W x 41"H

Seat Size: 18"D × 40"W × 18"H



English Garden Bench (940) 26"D x 46"W x 41"H

Seat Size: $18"D \times 40"W \times 18"H$

SETTEES Curve Back Settee (200) 30"D x 70"W x 40"H Seat Size: 18"D x 21"W x 18"H Roll Back Settee (205) 30"D x 70"W x 40"H Seat Size: 18"D x 21"W x 18"H



Fanback Settee (202) 36"D × 68"W × 40"H Seat Size: 20"D × 21"W × 15"H



GLIDER SETTEES

Curve Back Dbl Glider Settee (102) $30^{\circ}D \times 80^{\circ}W \times 40^{\circ}H$ Seat Size: $18^{\circ}D \times 21^{\circ}W \times 18^{\circ}H$



Roll Back Dbl Glider Settee (105) $30"D\times80"W\times40"H$ Seat Size: $18"D\times21"W\times18"H$



HB Double Glider Settee (103) $30"D \times 80"W \times 40"H$ Seat Size: $18"D \times 21"W \times 18"H$



Easy Double Glider Settee (101) 32"D × 80"W × 42"H Seat Size: 20"D × 20"W × 18"H



TABLES

Folding Coffee Table (704) $20"D \times 15"W \times 17"H$



Folding Round Table (706)



Round Side Table (76)



Garden Coffee Table (970) $17"D \times 39"W \times 18"H$



MISC

Mailbox Post (808)



Ottoman (701) 25"D x 23"W x 15"H



Footstool (802) 15"D x 15"W x 10"H



Chaise Lounge (801) $80^{\circ}D \times 23^{\circ}W \times 44^{\circ}H$ Seat Size: $45^{\circ}D \times 23^{\circ}W \times 15^{\circ}H$ Back: $20^{\circ}W \times 32^{\circ}H$

WOOD OPTIONS

Give your furniture the Best - Water Sealer Stain! With the water sealer stain applied to your furniture you are sealing out the harsh weather. It's like waxing your furniture; the water just stays on top. The sealer helps minimize checking and cracking. Protect your furniture by choosing our Water Sealer Stain option.



Wood Treated Right



Without Sealer



With Sealer



WOOD FEATURES

- Built from Wolmanized Outdoor Wood which has earned the respect of Good Housekeeping and the GreenSpec list.
- You can paint or stain without discoloration from the preservative.
- Premium pressure-treated kiln-dried Southern Yellow Pine.



Assembled with bolts & screws for strength & durability



Quarter sawn wood used for beauty & distinction



Edges are smoothed & rounded to eliminate splinters



BUILT FOR LEISURE

handcrafted • precision fit & finish | maintenance-free poly or natural wood stainless steel hardware | many style and color choices